

# Fireply X<sup>®</sup> Suggested Fixing Pattern

## **SCREW FIX**

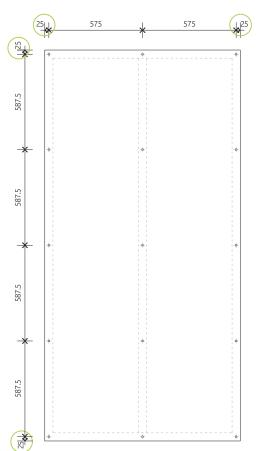
Walls: 12mm, 18mm

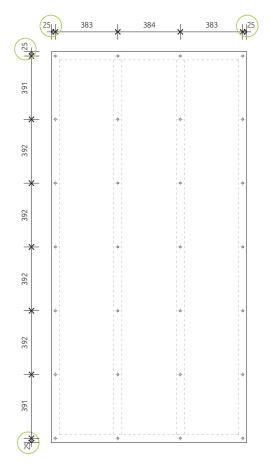
2400 x 1200mm

**2390 x 1190mm** (adjust fixings in panel corners to 20mm)

Ceilings: 12mm Walls: 25mm 2400 x 1200mm

**2390 x 1190mm** (adjust fixings in panel corners to 20mm)





For more information from our expert team on our natural, unique and beautiful timber veneers of exceptional quality:

matildaveneer.com.au

### **EMAIL**

hello@matildaveneer.com.au

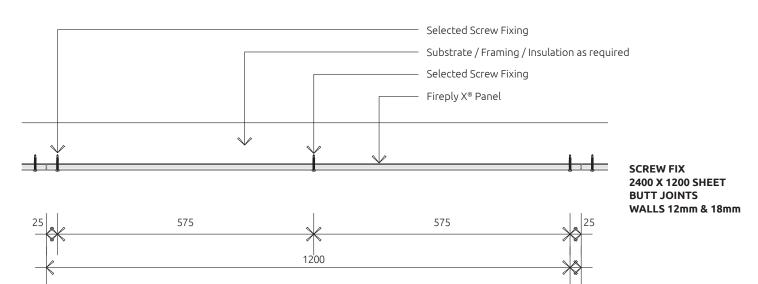
+61755940655



(f) (iii) (p) /matildaveneer

matildaveneer.com.au

#### **TYPICAL SECTION DETAIL**



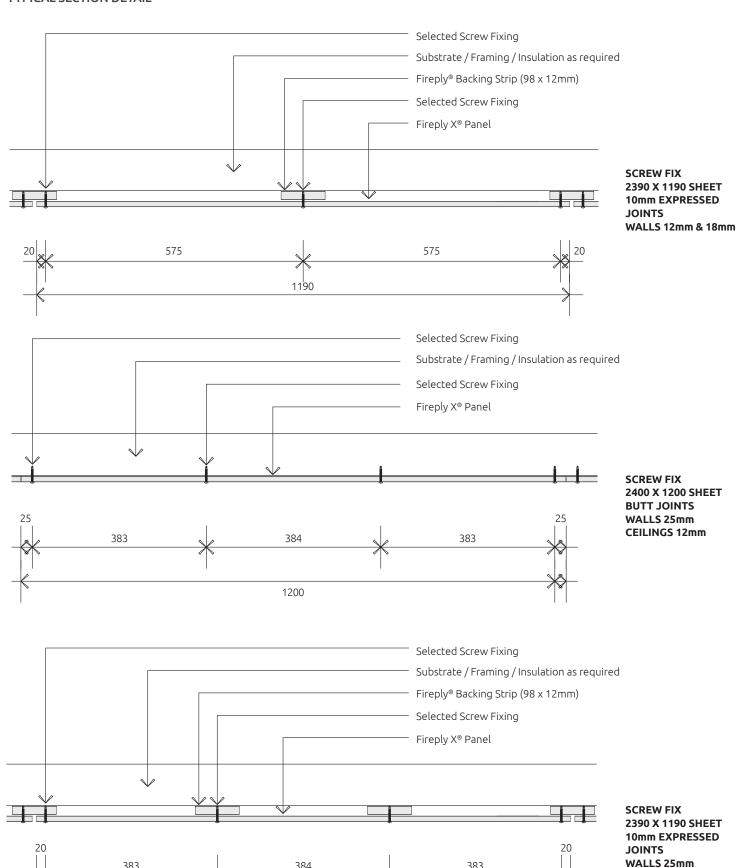


# Fireply X<sup>®</sup> Suggested Fixing Pattern

# **SCREW FIX**

### **TYPICAL SECTION DETAIL**

383



384

1190

383

**CEILINGS 12mm**